

## THE NEW SEAT ATECA

Advanced urban life with the New SEAT Ateca.

WHEN YOU CHANGE YOUR PERSPECTIVE
YOU REALISE THAT THE EVERYDAY CAN
BE A WONDERFUL THING. The New SEAT
Ateca has been designed to make the ordinary
a little extraordinary and offers the most
advanced technology to help you appreciate
the best of the day-to-day, every day.





## **ADVANCED PERFORMANCE**

# Confidence on every road.

DRIVING IS MORE ENJOYABLE WHEN YOU CAN APPRECIATE THAT THE ENGINE IN THE NEW SEAT ATECA IS NOT JUST

engine lets you take on the toughest terrains and the automatic traction distribution adapts to road conditions, instantly improving grip. DSG combines the comfort of an automatic with the speed and dynamism of a manual, meaning shifting gears is smoother and faster. The all wheel drive in the New SEAT Ateca is also one of the most modern and efficient in the world, using a multi-plate coupling with hydraulic actuation and electronic control. Driving on any road becomes a pleasure when you can sit back and enjoy advanced urban performance in every aspect.

## **EXTERIOR DESIGN**

# Effortless character.

THE NEW SEAT ATECA TAKES ON THE DAY-TO -DAY WITH A CONFIDENT LOOK. Its distinctive, dynamic style is confirmed with every sharp line and a strong profile that's further enhanced by Full LED Headlamps, 19" alloy wheels and chromed roof rails. The double chromed exhaust pipe and chromed window frames, which are optional with the Style trim and come as standard with the Xcellence version, make this car stand out on the streets. Form meets function in the Welcome Light, helping the driver find their way in the dark. Every detail of the New SEAT Ateca has been crafted with incredible attention, and the result? The most advanced urban SUV that can take on the everyday effortlessly and looks great doing it.





## **INTERIOR DESIGN**

# The bright side of life.

COMFORT COMES FIRST ON ANY RIDE AND NOT ONLY IS THE NEW SEAT ATECA roomier and better equipped for your day to day, the interior is also upholstered with high quality materials throughout and comes with a leather steering wheel and gear stick. Multicolour Ambient Light allows you to set the tone for every ride and the mood for everyday.

## TECHNOLOGY & CONNECTIVITY

## Street smart.

## STREAMLINE YOUR DAY AND STAY CONNECTED WITH FULL LINK TECHNOLOGY IN THE NEW

**SEAT ATECA.** You can enjoy your mobile apps in your car on the 8" Infotainment touch screen. This is the first car that looks conceptually into the console design to create the easiest access and use with your smartphone. The Parking Heater feature allows you to set the perfect temperature for your car before you enter, meaning winter mornings will offer a warm welcome, whatever the weather conditions. Thanks to technology, parking also becomes a pleasure as the Top View Camera allows you to see around every corner and offers 360 degree views of the surroundings with dynamic lines that help guide the driver when parking. What's more, the SEAT Drive Profile with Driving Experience Button allows you to optimise your driving experience.





## **FUNCTIONALITY**

# A modern sidekick.

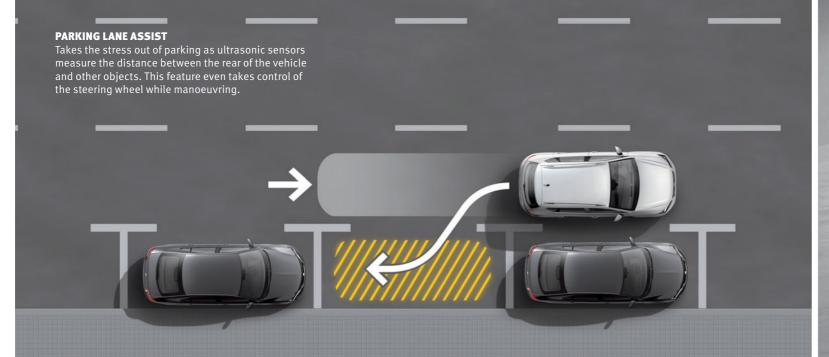
WHEN YOU HAVE ALL YOU NEED AT YOUR FINGERTIPS, YOU CAN RELAX AND TAKE PLEASURE IN THE LITTLE THINGS YOU MAY NOT USUALLY HAVE THE CHANCE TO APPRECIATE. The New SEAT Ateca has been designed to make life easier; from the ergonomic driver oriented console to the Wireless Charger, everything inside helps your day without a hitch. Not only is this car functional for city life but it's also versatile enough to handle all you may need it for, it even comes with an Electric Towing Hook that folds out at the touch of a button.

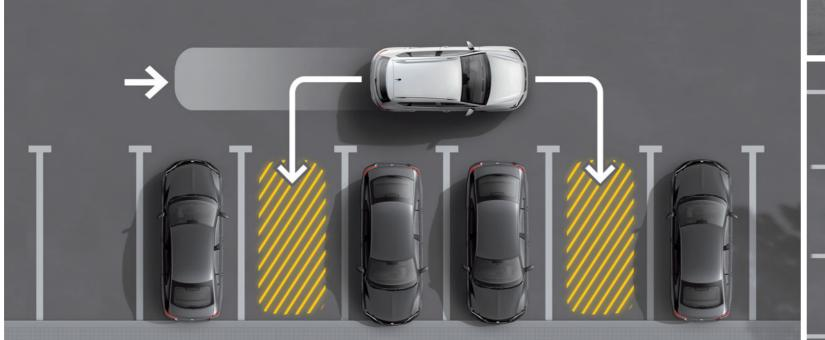
## **SAFETY**

## Urban safety.

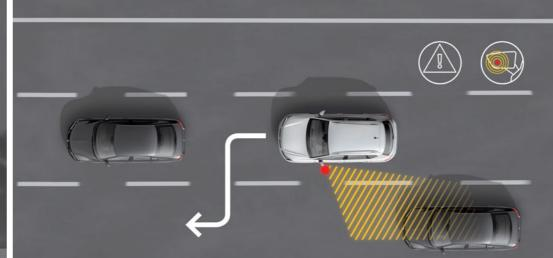
## SAFETY IN THE CITY COMES FROM ANTICIPATING HOW TO SIMPLIFY A SITUATION BEFORE IT BECOMES AN ISSUE.


Blind Spot Detection with Rear Cross Traffic Alert helps to make everyday changing lane manoeuvres safer by detecting potential vehicles not visible to the driver and offering a warning. It also makes rear parking manoeuvres safer as it stops the car if other vehicles are crossing. Adaptive Cruise Control will help the driver maintain a safe distance from cars in front and Traffic Jam Assist\* helps with stopping and starting when you find yourself stuck in congestion.













## **EXTRAS**

# Everyday extras.

THE NEW SEAT ATECA COMES WITH A WIDE RANGE OF ACCESSORIES to choose from so you can make it perfect for exactly what you need it for. Whether it's to allow you to carry more with you or just to make the ride a little more comfortable, there are plenty of accessories to choose from.







## WHEELS

17 INCH 16 INCH



URBAN R





DYNAMIC 5

19 INCH



DESIGN\* R

DYNAMIC MACHINED St

Reference /R/ Style /St/ Xcellence /XE/ Standard Optional

& exterior mirrors in body colour.

18 INCH



PERFORMANCE XE



PERFORMANCE MACHINED St XE



EXCLUSIVE MACHINED XE

\*Only available with Design pack: alloy wheel DESIGN 36/1, door handles



## **UPHOLSTERY**



CLOTH COMFORT SEATS AS R



ALCANTARA / PVC SPORT SEATS BB+PL3 51



ALCANTARA / TEXTILE / BROWN SPORT SEATS EE 🗵



CLOTH COMFORT SEATS BB **S** 



LEATHER SPORT SEATS BB+WL1 St



ALCANTARA / TEXTILE / PVC SPORT SEATS DV+PL3 XE



LEATHER BROWN SPORT SEATS EE+WLB 🗷



LEATHER SPORT SEATS DV+WL1 XE



Reference /R/
Style /St/
Xcellence /XE/
Standard 
Optional

## COLOURS

## **TECHNICAL DATA**Dimensions



These measurements correspond to a 2DRIVE model.

## Engines Availability

#### ETDOI

	Reference	Style	Xcellence
1.0 TSI 115 HP (85 KW) Start/Stop ECOMOTIVE	×	×	-
1.4 TSI 150 HP (110 KW) ACT Start/Stop	-	×	×
1.4 TSI 150 HP (110 KW) ACT DSG Start/Stop	-	×	×
1.4 TSI 150 HP (110 KW) ACT 4DRIVE Start/Stop	-	×	×
1.4 TSI 150 HP (110 KW) ACT 4DRIVE DSG Start/Stop	-	×	×

### DIESI

	Reference	Style	Xcellence
1.6 TDI 115 HP (85 KW) Start/Stop ECOMOTIVE	×	×	-
2.0 TDI 150 HP (119 KW) Start/Stop	-	×	×
2.0 TDI 150 HP (110 KW) DSG Start/Stop	-	×	×
2.0 TDI CR 150 HP (110 KW) 4DRIVE Start/Stop	-	×	×
2.0 TDI CR 190 HP (140 KW) 4DRIVE DSG Start/Stop	-	-	×

# BILA WHITE RISINS RODIUM GREY RISINS RODIUM GREY RISINS





SAMOA ORANGE RESERTE

PASION RED RESEXE

MEDITERRANEAN BLUE RESEXE

Reference /R/
Style /St/
Xcellence /XE/
Standard

LAVA BLUE R ST XE

# **EQUIPMENT**Ateca

	Reference	Style	Xcellence
4 Airbags (2 front + 2 side)	×	×	×
Safety pack EuroNCAP: (obligatory and only available for European countries) 1 2 curtain airbags + rear seatbelts with belt tensioners + passenger seatbelt reminder + rear seatbelt reminder + knee airbag + speed limiter	0	o	0
Safety pack: (obligatory for European countries) 1 RKA (tyre pressure indicator) + Hill Hold Control + tiredness recognition	0	0	0
Safety pack LatiNCAP: (obligatory for latinamerican countries and available for the rest of non European countries)1 2 curtain airbags + rear seatbelts with belt tensioners + passenger seatbelt reminder + rear seatbelt reminder + knee airbag	0	0	0
Driver belt reminder	×	×	×
Passenger airbag disconnection	×	×	×
2 iSOFiX child seats (+ 2 rear seats) + 2 Top tether rear seats	×	×	×
ASR + ABS	×	×	×
ESC + XDS	×	×	×
Cruise Control	-	×	×
Halogen front fog lamps with cornering light + Climatronic + Cruise Control	0	×	×
Rear Park Distance Control	0	×	×
Front assist + City Emergency Braking + Pedestrian Protection (obligatory European countries and requirement for EuroNCAP 5)	o	0	0
Adaptive Cruise Control up to 210km/h (includes Front assist)	-	0	0
Convenience Pack: Rain & light sensor + electrochromic int. mirror + Automatic Coming & Leaving Home Function	-	0	×
Driving Assistance Pack 1: Monovideocamara (High Beam Assist & Lane Assist) (requires Convenience Pack)	-	0	0
Driving Assistance Pack 2: Monovideocamara (High Beam Assist & Lane Assist & Traffic Sign Recognition) (Requires Standard Navigation System or Navigation System Plus) (requires Convenience Pack) (Not available with Blind Spot Detection)	-	0	0
Blind Spot Detection + Rear Cross Traffic Alert (not available with Driving Assistance Pack 1 or Driving Assistance Pack 2)	-	0	0
Advanced Driving Assistance Pack: Driving assistance Pack 1: Monovideocamara (High Beam Assist & Lane Assist) + Blind Spot Detection + Rear Cross Traffic Alert (requires Convenience Pack) (not available with Driving Assistance Pack 2)	-	0	0
Advanced Comfort & Driving Pack: Traffic Jam Assist + Emergency Assist (requires DSG, Convenience Pack and Navigation System) + Adaptive Cruise Control up to 210km/h + Driving Assistance Pack 2: Monovideocamara (High Beam Assist & Lane Assist & Traffic Sign Recognition) + Pedestrian Protection	-	0	0
Advanced Comfort & Driving Pack PLUS: includes Advanced Comfort & Driving Pack (Traffic Jam Assist + Emergency Assist,) + Blind Spot Detection (requires DSG, Convenience Pack and Navigation System)	-	0	0
Rear View Camera	-	0	0
Park Assist	-	0	0
Top View Camera Includes Rear View Camera (requires Media System Plus or Standard Navigation System or Navigation System Plus)	-	0	0

## EXTERIOR

	Reference	Style	Xcellence
Frame radiator grill chromed	×	×	×
Suspension comfort	×	×	×
Fuel door linked to central lock	×	×	×
Brilliant black in B and C Pillar	×	×	×
Dark tinted windows	-	-	×
Steel wheels URBAN 16" 36/1 + tyre fit	×	-	-
Design Pack: Alloy wheel Design 16" 36/1 + door handles & exterior mirror in body colour	0	-	-
Alloy wheel DYNAMIC 17" 36/1 + tyre fit	-	×	-
Alloy wheel DYNAMIC 17" 36/2 Machined	-	0	-
Alloy wheel PERFORMANCE 18" 36/2 Machined	-	0	0
Alloy wheel PERFORMANCE 18" 36/1 + tyre fit	-	-	×
Alloy wheel EXCLUSIVE 19" 36/1 Machined	-	-	0
Exterior mirrors & door handles in black	×	-	-
Exterior mirrors & door handles in body color	-	×	×
Electric exterior mirrors w/manual parking position	×	-	-
Electric, heated and electric foldable exterior mirrors	0	×	×
Hidden exhaust pipe	×	×	-
Visible double exhaust pipe chromed	-	-	×
All season tyres 16" (available for steel and alloy wheels)	0	-	-
All season tyres 17" (only available for standard alloy wheels Dynamic 17" 36/1)	-	0	-
Emergency spare wheel (minimised) + tool Kit and Jack	0	0	0
Electric trailer towing device	0	0	0
Trailing towing device preinstallation	0	0	0
Exterior Black Pack: Black roof rails + Black wheel arch mouldings (Not compatible with optional roof rails in black)	0	0	-
Roof rails in black	0	-	-
Exterior Chromed Pack: Silver roof rails + black wheel arch mouldings + Chromed frame around windows	-	0	×
Dark tinted windows	0	0	×
Panorama sunroof (without storage tray for glasses)	-	0	0
Glossy Grill <sup>1</sup>	-	-	0
Glossy Grill + Alloy wheels Exclusive 19" 36/1 Machined + Leather seats black-black incl. winter pack (For XCELLENCE black interior (dashboard) is included) <sup>2</sup>	-	-	o

## ELECTRONICS

	Reference	Style	Xcellence
Gear recommendation indicator	×	×	×
Warning buzzer when lights on	×	×	×
Front & rear electric windows	×	×	×
12v in front	×	×	×
Electric parking brake	×	×	×
Air conditioning	×	-	-
Climatronic 2 zones	0	×	×
Twin Halogen lamp + LED daytime running light	×	×	-
SEAT Full LED + LED daytime running light	-	-	×
"Basic" 3.5" segment cluster including exterior temperature	×	×	-
Monochrome 3.5" TFT cluster including exterior temperature	-	-	×
Media System Touch: 5" Touch screen + Sound features: MP3/WMA + Connectivity: USB/SD card + 4 speakers	×	-	-
Media System Colour: 5" Colour touch screen + Sound features: MP3/WMA + Connectivity: USB/SD card/Bluetooth® (phone+audio streaming)/AUX-in + 6 speakers	0	×	×
Media System Plus 8": 8" Colour touch screen + Chip Apple + Sound features: MP3/WMA + Connectivity: USB/SD card/I-Pod® connection/AUX-in/Bluetooth® (phone & audio streaming) + 8 speakers + Voice recognition + Med 3.5" monochrome segment cluster	-	0	0
Standard Navigation System 4: 8" Colour touch screen + Sound features: MP3/WMA + Connectivity: USB/2×SD card/l-Pod® connection AUX-in + Bluetooth® (phone & audio streaming) + 8 speakers + Voice recognition + Navigation voice recognition + Med 3.5" colour segment cluster	-	0	0
Navigation System Plus: 8" Colour touch screen + Sound features: MP3/ WMA + Connectivity: USB/2*SD card/l-Pod® connection/AUX-in/Bluetooth® (phone & audio streaming) + SEAT Sound System 10 speakers + Voice recognition + Navigation voice recognition + Med 3.5" Colour segment cluster + SEAT Full Link (requires Spare Wheel PG8) (only available with cartography Europe)	-	0	0
SEAT Sound System incl. 10 speaker (requires Media System Plus or Navi system) (requires emergency spare wheel)	-	o	o
DAB - Digital Audio Broadcasting	0	0	0

<sup>×</sup> Standard o Optional - Not available

<sup>&</sup>lt;sup>1</sup> From week 4/17.

<sup>&</sup>lt;sup>2</sup> From week 45/16.

<sup>&</sup>lt;sup>3</sup> Double boot in floor not compatible with emergency spare wheel (PG8) for 4x4 versions.

# **EQUIPMENT**Ateca

## ELECTRONICS

	Reference	Style	Xcellence
ont reading lights	×		-
ont & rear reading lights & front ambient spots umination & foot illumination area	-	×	-
ED interior Illumination (front & rear reading lights & front ambient spots umination with LED) + Multicolour Ambient Light	-	0	×
ower locking + remote control w/2 foldable keys & opening selective boot buttons)	×	×	-
essy (Keyless entry + go)	-	-	×
g glove box without light and boot with light	×	-	-
uminated glove box and illuminated boot	-	×	×
inter Pack: heated front seats & wash water + head lamp washer + wash ater level indicator (Reference requires Foldable + heated mirrors)	0	0	0
eated Windshield (requires Climatronic) ot available with engine 1.0 TSI 85 KW nor EU4 engines)	0	0	0
ock heater (not available for right-hand driving countries)	-	0	0
arm (includes SAFE function)	0	0	0
EAT Full Link (requires Media System Plus or Standard Navigation System) tandard in Navigation System Plus)	-	0	0
onnectivity Box (requires Media System Plus or Standard Navigation System) equires Kessy in Right Hand Driving Countries)	-	0	0
onnectivity Box (requires Navigation System Plus) equires Kessy in Right Hand Driving Countries)	_	0	0

## FIECTDONICS

	Reference	Style	Xcellence
Preparation for SD Card Cartography Europe (without Mapcare ) (only available with Standard Navigation System) (SD card purchase via Accessories)	-	0	0
Preparation for SD Card Cartography RdW 1 (Turquia, Chile without Mapcare) (only available with Standard Navigation System) (SD card purchase via Accessories)	-	0	0
Preparation for SD Card Cartography RdW 2 (Mexico, Reunion, Israel without Mapcare) (only available with Standard Navigation System) (SD card purchase via Accessories)	-	0	0
Preparation for SD Card Cartography Europe (with Mapcare ) (only available with Standard Navigation System) (SD card purchase via Accessories)	-	0	0
Preparation for SD Card Cartography RdW 1 (Turquia, Chile with Mapcare) (only available with Standard Navigation System) (SD card purchase via Accessories)	-	0	0
Preparation for SD Card Cartography RdW 2 (Mexico, Reunión, Israel with Mapcare) (only available with Standard Navigation System) (SD card purchase via Accessories)	-	0	0
Cartography Europe (without Mapcare) (only available with Navigation System Plus)	-	0	0
Cartography Europe (with Mapcare) (only available with Navigation System Plus)	-	0	0
Kessy (Keyless entry + go) without safe (not available with alarm) (requires Connectivity Box in right hand driving countries)	-	0	×
Kessy (Keyless entry + go) with safe (requieres alarm) (requires Connectivity Box in right hand driving countries)	-	0	-
Electric Tailgate	-	0	-
Handsfree electric tailgate (incl. electric tailgate, VIP and Kessy without safe)	-	0	0
Handsfree electric tailgate (incl. electric tailgate, VIP and Kessy with safe) (requieres alarm)	-	0	0
SEAT Full LED + Automatic Headlight Adjustment + welcome light (for AGCC without Welcome Light)	-	0	-
SEAT Full LED + LED rear lamp + Electric, heated and foldable exterior mirrors with Welcome Light + automatic headlight adjustment (not available in AGCC)	-	-	×
LED rear lamp	0	×	×
Halogen front fog lamps w/cornering function (no comering function when combined with Full LED)	0	×	×
SEAT Drive Profile with Driving Experience Button (rotatory) (not available for engine petrol 1.0 116 HP 85 KW) (obligatory for right hand drive from Style on) (obligatory for 4WD) + Steering response + Throttle response + Gear shifts mode (only with DSG)	-	0	×

## INTERIOR

	Reference	Style	Xcellence
Front cup holder	×	×	×
Rear seats back rest 1/3 2/3 split folding, reclining	×	×	×
4 cargo rings in boot	×	×	×
Front headrest w/WOKS system	×	×	×
Box under driver seat	-	×	×
Paddels in steering wheel for DSG	-	×	×
Rear armrest & back seat realease mechanism from boot	-	×	×
Interior differentiation (colour & trim + 3D Instrument cluster + Chromed Package)	-	×	×
Left side cover in boot	-	×	×
Controls in steering wheel + leather steering wheel + gearshift knob in leather + Bluetooth®	0	×	×
Storage tray for glasses (not available with sunroof)	-	×	×
Black interior roof	-	-	×
Aluminium door step in front doors with lettering	-	-	×
Front comfort seats	×	-	-
Front comfort seats + driver and passenger bag in front seat backrest	-	×	-
Front sport seats with Alcantara brown upholstery (brown dashboard) + driver and passenger bag in front seat backrest	-	-	×
Alcantara black seats for Xcellence black interior (dashboard) is included	-	0	0
Leather seats black- black incl. winter pack (For Xcellence black interior (dashboard) is included)	-	0	0
Leather seats brown incl. winter pack	-	-	0
Driver seat height adjustment	×	×	×
Driver seat lumbar adjustment/passenger seat height and lumbar adjustment	0	×	×
Driver + passenger sun visor, driver w/card holder	×	-	-
Driver + passenger sun visor, covered & iluminated mirror, driver w/card holder	-	×	×
Armrest in front with length adjustment with integrated box and cupholders	×	-	-
Armrest in front with length and height adjustment with integrated box and cupholders and air outlet rear	-	×	×
Electric driver seat without boxes under seats (requires Leather seats or Alcantara seats + Winter pack)	-	0	0
Double floor in boot <sup>3</sup>	0	0	0
Divider net	0	0	0

<sup>×</sup> Standard o Optional - Not available

<sup>&</sup>lt;sup>1</sup> From week 4/17.

<sup>&</sup>lt;sup>2</sup> From week 45/16.

 $<sup>^{\</sup>rm 3}$  Double boot in floor not compatible with emergency spare wheel (PG8) for 4x4 versions.

## **TECHNICAL DATA**

## Ateca

#### ENGINE

		1.0 TSI 115 HP (85 KW) Start/Stop ECOMOTIVE	1.4 TSI 150 HP (110 KW) ACT Start/Stop	1.4 TSI 150 HP (110 KW) ACT DSG Start/Stop	1.4 TSI 150 HP (110 KW) ACT 4DRIVE Start/Stop	1.4 TSI 150 HP (110 KW) ACT 4DRIVE DSG Start/Stop	1.6 TDI 115 HP (85 KW) Start/Stop	2.0 TDI 150 HP (110 KW) Start/Stop	2.0 TDI 150 HP (110 KW) DSG Start/Stop	2.0 TDI CR 150 HP (110 KW) 4DRIVE Start/Stop	2.0 TDI CR 190 HP (140 KW) 4DRIVE DSG Start/Stop
Cylinder/Valve (total)		3/12	4/16	4/16	4/16	4/16	4/16	4/16	4/16	4/16	4/16
Displacement (cc)		999	1395	1395	1395	1395	1598	1968	1968	1968	1968
Cylinder bore and stroke (mm)		74.5 × 76.4	74.5 × 80	74.5 × 80	74.5 × 80	74.5 × 80	79,5 × 80.5	81 × 95.5	81 × 95.5	81 × 95.5	81 × 95.5
Compression ratio		10.5	10.0	10.0	10.0	10.0	16.2	16.2	16.2	16.2	15.5
Maximum power (KW (HP)/rpm)		85 (115) / 5000-5500	110 (150) / 5000-6000	110 (150) / 5000-6000	110 (150) / 5000-6000	110 (150) / 5000-6000	85 (115) / 3250-4000	110 (150) / 3500-4000	110 (150) / 3500-4000	110 (150) / 3500-4000	140 (190) / 3500-4000
Maximum torque (Nm/rpm)		200 / 2000-3500	250 / 1500-3500	250 / 1500-3500	250 / 1500-3500	250 / 1500-3500	250 / 1500-3250	340 / 1750-3000	340 / 1750-3000	340 / 1750-3000	400 / 1750-3250
Fuel supply system		TSI Direct injection					Direct Injection: Cor	nmon Rail			
Ignition	Electronic map-controlled ignition						Compressed ignition	n			
Atmospheric/Supercharged		Turbo Charged	Turbo Charged	Turbo Charged	Turbo Charged	Turbo Charged	Turbo Charged	Turbo Charged	Turbo Charged	Turbo Charged	Turbo Charged
Fuel type		ROZ 95	ROZ 95	ROZ 95	ROZ 95	ROZ 95	Diesel	Diesel	Diesel	Diesel	Diesel
Oil capacity in initial fill (I)		4.3	4.5	4.5	4.5	4.5	5.0	5.0	5.0	5.0	5.0
Emission control		EU6	EU6	EU6	EU6	EU6	EU6	EU6	EU6	EU6	EU6
Alternator (A)		110-140	110-180	110-180	110-180	110-180	140-180	140-180	140-180	140-180	140-180
Battery (Ah/A)		59-68/320-380	59-68/320-380	59-68/320-380	59-68/320-380	59-68/320-380	68-70/380-420	68-70/380-420	68-70/380-420	68-70/380-420	68-70/380-420
FUEL CONSUMPTION									15		5.0
Combined (l/100 km)		5.2	5.4	5.5	6.2	6.1	4.3	4.4	4.5	4.9	5.0
CO2 MASS EMISSION											
CO <sub>2</sub> Combined (g/km)		121	125	126	143	141	112	114	116	128	131
TRANSMISSION											
Gearbox type		MQ 200GA-6F (RMJ)	MQ 250-6F (RSR)	DQ 200-7F (RRL)	MQ 350-6A (RCP)	DQ 250-6A (RLN)	MQ 250-6F (RSP)	MQ 350-6F (QFZ)	DQ 381-7F (RPD)	MQ350-6A (REJ)	DQ 381-7A (RMS)
Ratios	- 1	3.769	4.111	3.765	3.769	3.462	4.111	3.769	3.579	3.769	3.579
	Ш	1.955	2.118	2.273	2.087	2.050	2.118	1.958	2.750	1.958	2.750
	III	1.281	1.360	1.531	1.469	1.300	1.360	1.257	1.677	1.257	1.677
	IV	0.973	1.029	1.133	1.098	0.902	0.971	0.870	0.889	0.870	0.889
	٧	0.778	0.857	1.176	1.108	0.914	0.733	0.857	0.677	0.875	0.677
	VI	0.646	0.733	0.956	0.927	0.756	0.592	0.717	0.722	0.717	0.722
	VII	-	-	0.795	-	-	-	-	0.561	-	0.561
	R	3.182	3.999	4.167	4.549	3.987	3.999	4.549	2.901	4.549	2.901
Group 1 ratio		4.353	3.647	4.438	3.944	4.800	3.647	3.684	4.471	3.944	4.471
Group 2 ratio		-	-	3.227	3.087	3.600	-	2.917	3.304	3.087	3.304

Provisional technical data.

## CHASSIS

CHASSIS										
	1.0 TSI 115 HP (85 KW) Start/Stop ECOMOTIVE	1.4 TSI 150 HP (110 KW) ACT Start/Stop	1.4 TSI 150 HP (110 KW) ACT DSG Start/Stop	1.4 TSI 150 HP (110 KW) ACT 4DRIVE Start/Stop	1.4 TSI 150 HP (110 KW) ACT 4DRIVE DSG Start/Stop	1.6 TDI 115 HP (85 KW) Start/Stop	2.0 TDI 150 HP (110 KW) Start/Stop	2.0 TDI 150 HP (110 KW) DSG Start/Stop	2.0 TDI CR 150 HP (110 KW) 4DRIVE Start/Stop	2.0 TDI CR 190 HP (140 KW) 4DRIVE DSG Start/Stop
Front suspension	Independent type N	AcPherson - coil spring:	s- hydraulic shock absor	ber						
Rear suspension	Semirigid axle, coil and hydraulic shock	, ,		Multilink axle, coil s and hydraulic shock		Semirigid axle, coil s and hydraulic shock			Multilink axle, coil sp and hydraulic shock a	
Steering system	R-EPS (Rack Electric Power System)									
Turning diameter (m)	10.8	10.8	10.8	10.8	10.8	10.8	10.8	10.8	10.8	10.8
Brake system	Dual hydraulic circu	uit and brake system di	agonal split with brake b	ooster						
Type front and rear brakes	Front ventilated dis	c brakes / Rear solid di	sc brakes							
Front brakes (mm)	312 × 25	312 × 25	312 × 25	312 × 25	312 × 25	312 × 25	312 × 25	312 × 25	312 × 25	312 × 25
Rear brakes (mm)	272 × 10	272 × 10	272 × 10	272 × 10	272 × 10	272 × 10	272 × 10	272 × 10	272 × 10	272 × 10
WHEELS										
Rims	6J × 16 ET43 7J × 17 ET45 7J × 18 ET45	7J × 17 ET45 7J × 18 ET45	7J × 17 ET45 7J × 18 ET45	7J × 17 ET45 7J × 18 ET45 8J × 19 ET47	7J × 17 ET45 7J × 18 ET45 8J × 19 ET47	6J × 16 ET43 7J × 17 ET45 7J × 18 ET45	7J × 17 ET45 7J × 18 ET45	7J × 17 ET45 7J × 18 ET45	7J × 17 ET45 7J × 18 ET45 8J × 19 ET47	7J × 17 ET45 7J × 18 ET45 8J × 19 ET47
Tyres	215/60 R16 95V 215/60 R16 99V XL (RoWI) 215/55 R17 94V 215/50 R18 92W	215/55 R17 94V 215/50 R18 92W	215/55 R17 94V 215/50 R18 92W	225/55 R17 97V 225/50 R18 95W 225/45 R19 92	225/55 R17 97V 225/50 R18 95W 225/45 R19 92	215/60 R16 95V 215/60 R16 99V XL (RoWi) 215/55 R17 94V 215/50 R18 92W	215/55 R17 94V 215/50 R18 92W	215/55 R17 94V 215/50 R18 92W	225/55 R17 97V 225/50 R18 95W 225/45 R19 92	225/55 R17 97V 225/50 R18 95W 225/45 R19 92
DIMENSIONS										
Length/width/height (mm)	4363/1841/1601 4363/1841/1611	4363/1841/1601 4363/1841/1611	4363/1841/1601 4363/1841/1611	4363/1841/1601 4363/1841/1611	4363/1841/1601 4363/1841/1611	4363/1841/1601 4363/1841/1611	4363/1841/1601 4363/1841/1611	4363/1841/1601 4363/1841/1611	4363/1841/1601 4363/1841/1611	4363/1841/1601 4363/1841/1611
Wheelbase (mm)	2638-2630	2638-2630	2638-2630	2638-2630	2638-2630	2638-2630	2638-2630	2638-2630	2638-2630	2638-2630
Track front/rear (mm)	1576-1541 / 1572-1544	1576-1541 / 1572-1544	1576-1541 / 1572-1544	1576-1541 / 1572-1544	1.576-1541 / 1572-1544	1576-1541 / 1575-1542	1576-1541 / 1575-1542	1576-1541 / 1575-1542	1576-1541 / 1575-1542	1576-1541 / 1575-1542
Boot capacity (l)	510	510	510	485	485	510	510	510	485	485
Petrol tank capacity (l)	50	50	50	55	55	50	50	50	55	55
WEIGHTS										
In running order with driver (kg)	1280	1349	1364	1474	1490	1375	1417	1441	1548	1610
Front/Rear	744/536	796/553	812/552	841/633	858/632	843/532	880/537	911/530	901/647	958/652
Maximum weight allowed (kg)	1830	1890	1910	2010	2030	1910	1950	1970	2100	2150
Maximum weight without brake (kg)	640	670	680	730	740	680	700	720	750	750
Maximum weight w/brake 8% (kg)	1500	1850	1800	1950	1900	1700	1900	1900	2000	2100
Maximum weight w/brake 12% (kg)	1300	1800	1600	1900	1700	1500	1900	1900	2000	2100



**SEAT** is committed to a policy of continuous product development and reserves the right to make changes to specifications, colours and prices without notice. The information in this brochure can therefore be given as guidance only. While SEAT makes every effort to ensure that specifications are accurate at the time of publication, you should always check with your authorised SEAT Partner for the latest information. Due to limitations of the printing process the colours reproduced in this brochure may vary slightly from the actual paint colour and material. This vehicle and all its parts, as well as the original spares, were designed according to the Legal Regulations governing the prevention and minimisation of Environmental Impact, through the use of recycled/recyclable materials, with measures taken to achieve suitable recycling for the conservation and improvement of environmental quality.

02/2016. Printed in Spain.

Authorized SEAT DEALER